


BUILDING BETTERSUSTAINABILITY REPORT 2021



Contents

ABOUT US	4
ABOUT THE REPORT	4
SUSTAINABILITY AT BRC	5
BOARD STATEMENT	5
SUSTAINABILITY GOVERNANCE	5
STAKEHOLDER ENGAGEMENT	6
MATERIALITY ASSESSMENT	7
OUR PEOPLE	8
CORPORATE GOVERNANCE	8
CORPORATE ETHICS	9
PROFILE OF THE WORKFORCE	10
HEALTH AND SAFETY	11
OUR VALUE CHAIN	13
PRODUCT QUALITY	13
OUR ENVIRONMENT	14
MATERIAL EFFICIENCY	14
GRI CONTENT INDEX	15

ABOUT US

Incorporated in 1938, BRC Asia Limited ("BRC") is a leading Pan-Asia prefabricated reinforcing steel solutions provider headquartered in Singapore and listed on the Singapore Stock Exchange.

BRC offers a full suite of reinforcing steel products and services that include standard length rebar, cut and bend services, prefabrication services as well as standard and customised welded wire mesh for the building and construction industry.

By transferring laborious and unproductive in-situ steel fixing work to factory fabrication, substantial benefits in on-site manpower savings, shorter construction cycle, better buildability and productivity can be achieved for the builder, leading to a better outcome for all stakeholders.

ABOUT THE REPORT

This is the fourth sustainability report by BRC. It details our continuous effort in our sustainability reporting journey, covering Environmental, Social and Governance ("ESG") performance in our Singapore operations from 1 October 2020 to 30 September 2021 ("FY2021").

This report is based on the principles and requirements in the Sustainability Reporting Guide of the Singapore Exchange Securities Trading Limited ("SGX-ST") and prepared with reference to the GRI Standards.

The statistical data disclosed in this report are derived from our own statistics. We have adopted a phased approach to our reporting; we will seek to provide additional disclosures and consider external assurance as our sustainability reporting matures over time. A historical comparison to the previous years is presented where possible. We will continue to assess and improve our data collection over time. Moving forward, we will continue to publish an annual sustainability report. The report can be viewed on our website http://www.brc.com.sg.

We welcome feedback from our stakeholders with regards to our sustainability efforts. Please send your feedback to info@brc.com.sg



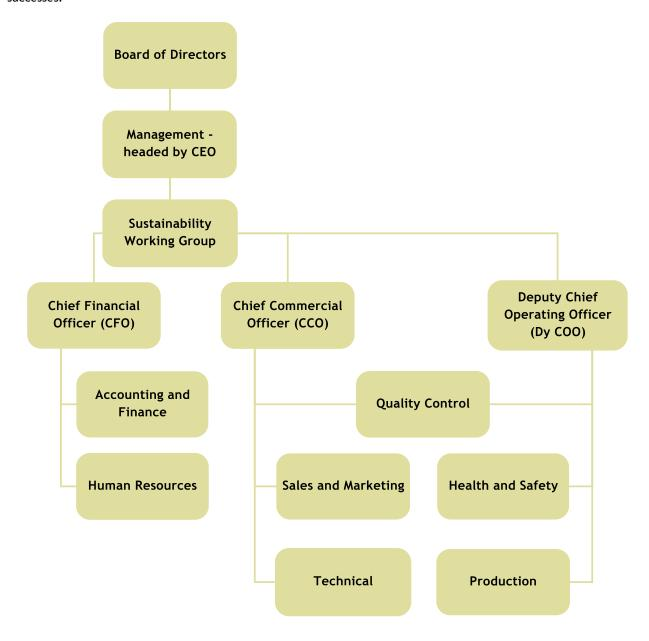
SUSTAINABILITY AT BRC

BOARD STATEMENT

The primary role of the Board is to protect and enhance long-term shareholder value. It remains at the heart of every business and sets BRC's overall strategic objectives. We believe that enhancing our focus on sustainability will place BRC in a better position to create value for shareholders while looking after the broader stakeholder community. We do what is right for both our business and the society we are part of. Under the direction of the Board, our sustainability policies and practices for our material ESG factors have been formulated and aligned with best-in-class standards. Together with the Board, our Management remains vigilant in managing our commitments to sustainability efforts to ensure sustainable growth and development of the communities where we operate.

SUSTAINABILITY GOVERNANCE

Under the leadership of our Board of Directors, a Sustainability Working Group has been formalised, of which is led by the Chief Executive Officer ("CEO"). The Sustainability Working Group is supported by various departments and works closely with the Board in implementing the BRC's sustainability efforts and evaluating the performance for future successes.



SUSTAINABILITY AT BRC

STAKEHOLDER ENGAGEMENT

BRC considers stakeholders as entities or individuals that can reasonably be expected to be significantly affected by our activities, products and services, or whose actions can reasonably be expected to affect the ability of BRC to successfully implement our strategies and achieve our objectives. It is our priority to give the best to our stakeholders and create value for them. In our day-to-day operations, we have established close contact with our key stakeholder groups, to better understand their expectations. We detail below how we engage with them, their key concerns, and our responses.

Stakeholders	Frequency	Modes of engagement	Key Concerns	Our Responses
Investors	• Quarterly • Ad-hoc	 Regular updates through announcements on SGXNet and BRC's website Annual General Meetings Annual Reports Sustainability Reports 	 Financial stability Growth and markets strategy Corporate governance Compliance with laws and regulations Transparency and timely announcements 	 Identify and manage risks promptly Explore growth opportunities both locally and overseas that will strengthen our core business as well as enhance the scalability of our Singapore reinforcing steel model internationally Adherence to Code of Corporate Governance 2018 where possible Timely and detailed announcements, press releases and follow-up of major events
Customers	• Ad-hoc • Annually	 Face-to-face meetings Customer feedback survey 	 Compliance with terms and conditions of contracts Volatility of steel price Product quality Timely delivery 	 Adherence to terms and conditions of contracts Contracts based on fixed price for projects structural duration or contracts based on Building and Construction Authority ("BCA") fluctuation price to protect customers from steel price volatility Strict adherence to product quality standards
Suppliers	• Ad-hoc • Annually	Face-to-face meetingsSupplier Assessment	 Ability to make payment at the stipulated deadline Compliance with terms and conditions of contracts 	 Just-in-time delivery Payments are monitored closely by the procurement and finance department Adherence to terms and conditions of contracts
Government institutions	• Ad-hoc	One-to-one meetingsSurveysDialogue	 Ability to meet the needs of the market - capacity, productivity, quality, safety, sustainability 	Staying responsive to demands of the industry
Employees	• Ad-hoc • Annually	Direct feedback to managersPerformance reviewsTraining	safety	 Strict adherence to Health and Safety policies and practices Safety training Fair human resource policies and practices

SUSTAINABILITY AT BRC

MATERIALITY ASSESSMENT

We conducted our materiality assessment exercise with key members of our Management for our inaugural sustainability report and reviews were done for each subsequent financial year. No new topics were identified during the review. The issues that have been identified as material to us are economic, environmental and social issues that reflect significant impacts of our operations, or could substantively influence the assessments and decisions of our Stakeholders. BRC gathers issues of concern internally from management teams as well as operational units. Four material topics have been identified, which were approved and validated by the Board.



For the sustainability matters determined as material, we have mapped them to the relevant aspects defined in GRI Material topics.

Material Sustainability Matters	Material Topics (GRI)	Our Responses
Corporate Ethics	205 Anti-Corruption	Our People
Health and Safety	403 Occupational Safety and Health	Our People
Product Quality	417 Marketing and Labelling	Our Value Chain
Material Efficiency	N.A.	Our Environment

CORPORATE GOVERNANCE

BRC is committed to achieving high standards of corporate governance and transparency practices. We believe that good corporate governance is imperative to the sustained growth and long-term success of our business.

BRC is headed by its effective Board comprising professionals of various disciplines and entrusted with the responsibility for the overall management of BRC. To assist the Board in the discharge of its oversight function, various board committees have been constituted to operate under the defined terms of reference. The Board is supported by the Audit Committee in the review of the material internal control procedures, comprising financial, operational, compliance and information technology controls. The Remuneration Committee oversees the level and structure of remuneration to attract, retain and motivate the Directors and key management personnel. The Nominating Committee recommends to the Board on relevant matters relating to review of board succession plans and the development of a process for evaluation of the performance of the Board, the Board Committees and individual Directors.

We have in place a framework of controls and policies; while adopting the best-in-class practices that reflect our commitment to accountability, transparency and protection of shareholders' interests. Our internal policies and procedures ensure that our activities and operations comply with existing regulatory requirements, and we regularly monitor, evaluate and audit the processes to ensure that they remain robust to meet the challenges of our activities and operations.

Please refer to the Corporate Governance report in the Annual Report for more information.




CORPORATE ETHICS

Upholding corporate ethics is a cornerstone of our business success. While promoting fair dealings with our customers, suppliers and community, our policies and procedures have guided our employees to carry out their duties in a responsible and ethical manner. We do not tolerate any form of misconduct and have disciplinary measures in place in the event an employee is found to have breached our policies and procedures.

Code of Conduct

Our Code of Conduct defines our standards of integrity and ethics from our employees, which determine how we do business. The following acts or omissions serve as examples of misconduct for which an employee is subject to disciplinary action:

- Theft of Company's property or property of another employee in company premises.
- Fighting or intimidation including provoking, instigating a fight or assault.
- Wilful destruction of Company's property or the property of another employee.
- Falsification of personnel or other records.
- 5. Disclosure of classified materials to unauthorised persons.
- Conviction of a crime.
- Contravening safety cardinal rules.



Dealing in the Company's securities

BRC's internal code pursuant to Rule 1207(19) of the Listing Manual issued by SGX-ST is in place and there has not been any incidence of non-compliance. The Company has informed its officers not to deal in the Company's shares whilst they are in possession of unpublished material and price-sensitive information and during the period commencing one month before the announcement of the Company's half year and full year results and the period commencing two weeks before the voluntary announcement of the Company's results for the first and third quarters.

Directors and officers are also advised to observe insider trading provisions under the Securities and Futures Act (Chapter 289) at all times even when dealing in the Company's securities within the permitted periods. Directors of the Company are required to report all dealings to the Company Secretary.

Anti-corruption and Whistle-Blowing

Business dealings must be handled with integrity, transparency and honesty. BRC takes a strong stance against corruption and does not tolerate corruption in any part of its business.

Representatives of the Company shall not offer stakeholder groups any rewards or benefits in violation of applicable laws or established business practices in order to obtain or retain business or to gain any other improper advantage.

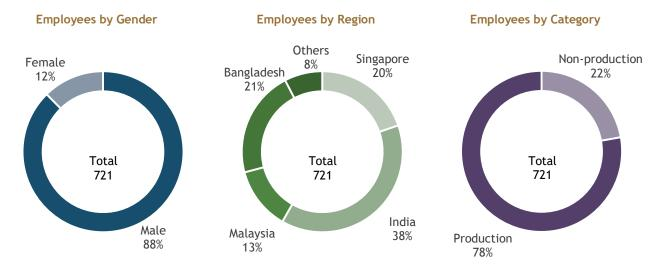
Our employees shall not accept any payments, gifts, reimbursements or benefits-in-kind from parties that could affect their objectivity in their business decisions.

BRC has put in place a whistle-blowing policy and the Audit Committee has the authority to conduct independent investigations into any complaints. The whistle-blowing policy provides a mechanism for employees to report malpractices in the workplace to the appropriate person, and for the necessary follow up action to be taken on such a report. The Audit Committee oversees the administration of whistleblowing policy. Periodic reports will be submitted to the Audit Committee stating the number of and details of complaints received, the results of the investigations and follow-up actions.

For FY2021, no reports of fraudulent or inappropriate activities or malpractices have been received. In addition, no instances of corruption were reported.

PROFILE OF THE WORKFORCE

People are the driving force of every high performing company, and so is it at BRC. As at 30 September 2021, we were a team of 721 permanent employees for our Singapore operations. Due to the nature of our business, majority of our employees are male workers from India and Bangladesh. Among our workforce within our Singapore operations, 18% are covered by collective bargaining agreements.



Employees by Employment Type by Gender and Region

	Singapor	e (142)	Malaysi	a (91)	India	(278)	Banglade	sh (155)	Others	(55)
	Female	Male	Female	Male	Female	Male	Female	Male	Female	Male
Full-time	51	89	16	75	-	278	-	155	20	35
Part-time	2	-	-	-	-	-	-	-	-	-
Total	53	89	16	75	-	278	-	155	20	35

Employees by Category by Gender

	Female	Male	Total
Non-production	87	73	160
Production	2	559	561
Total	89	632	721

HEALTH AND SAFETY

Our employees are our biggest asset and foundation of our business. Given the nature of our operations, the health and safety of our employees may be at risk. As such, workplace health and safety is of utmost importance to us.

We have attained bizSAFE Level Star standards for our manufacturing entities. Every employee in BRC plays a crucial role in our safety management system. While the Safety Chairman and Management are directly tasked with driving our safety practices, our employees have also been highly encouraged to be actively involved in improving our safety standards through initiatives such as the weekly Tool Box meeting. We have formed a Health and Safety Committee comprising workers from different areas of our operations. The Health and Safety Committee closely supervises adherence to safety protocols with Management gathering timely feedback from the ground while actively monitoring the efficiency of our safety programs, allowing further improvements to be made.

Health and Safety Governance Structure



At the onset of the Covid-19 outbreak in January 2020, management had already started the contingency planning in preparation for the worst-case scenario in Singapore. This preparedness contributed to our relative calmness and orderly response when the "circuit breaker" measures kicked in. We reviewed our operations and implemented measures to ensure safety and well-being of our employees. Procedures For Precautionary Measures Against Disease were drawn up in response to Covid-19 scenarios and disseminated. Each one of our worker dormitory went into self-imposed isolation to minimise the risk of contracting and spreading the infection. Members of the management team were also not allowed to physically enter the dormitories. Precautionary and safety measures were implemented and enforced strictly by our selected employees who underwent the courses for Safe Management Officers and Safe Distancing Officers. Masks were issued to our employees, thermal scanners were installed at our offices and cleaning services of common office areas were stepped up. Advisories were also communicated on the latest developments in Singapore and our work arrangement plans.



BRC recorded zero workplace fatalities and a total of 34 non-fatal workplace injuries for FY2021. Non-fatal injuries were mainly due to slips, trips and falls, work-related traffic accidents, falls from height and machinery incidents. Through continuously strengthening our safety programs and trainings, our target is to lower the Accident Frequency Rate² ("AFR") and Accident Severity Rate³ ("ASR") in the upcoming years. As our employees work in conditions that possess inherent accident risks, we strive to improve the safety standards of the workplace environment to prevent injuries.

Health and Safety Indicators	FY2019	FY2020	FY2021
Non-fatal workplace injuries	43	15	34
Accident Frequency Rate	12.8	8.2	14.3
- Major Injury ⁴ Frequency Rate	5.6	6.0	5.9
- Moderate Injury ⁵ Frequency Rate	2.4	1.1	2.9
- Minor Injury ⁶ Frequency Rate	4.8	1.1	5.5
Accident Severity Rate	319.4	246.7	330.24

Key safety activities

Safety talks to educate workers about past safety performances and future expectations. Feedback channels are provided for workers to suggest ideas on improving safety within factories. Safety banners are placed at different locations within the factories.	Train and educate workers on the importance of practicing safe habits e.g. Weekly Tool Box meeting, talks on dengue fever, haze, etc.	Provide proper facilities, equipment and safety Personal Protective Equipment ("PPE") to workers and ensure their correct use.	Machine noise mapping exercise and dosimetry assessment to identify work zones with high risk of noise-induced deafness for workers and enhanced PPE provided to workers to mitigate the risk of noise induced deafness.
Daily walkabouts by Health and Safety Committees and monthly safety inspections to ensure compliance.	Timely analysis of accidents for immediate preventive measures.	Continuously track and improve workplace traffic safety management.	24 hours medical coverage for all workers.

¹A workplace injury is any personal injury or death resulting from a workplace accident that results in more than 4 man-days lost and includes workrelated traffic injuries.

²Accident Frequency Rate = (No. of Workplace Accidents Reported / No. of Man-hours Worked) x 1,000,000

³Accident Severity Rate = (No. of Man Days Lost To Workplace Accidents / No. of Man-hours Worked) x 1,000,000 ⁴Major injury is any injury requiring medical treatment and medical/hospitalisation leave of more than 20 days, including amputations, major fractures, multiple injuries, or life-threatening occupational disease such as occupational cancer, acute poisoning.

5 Moderate injury is any injury requiring medical treatment and medical/hospitalisation leave of more than 10 days and up to 20 days, leading to disability

and includes minor fractures, dermatitis, deafness, and work-related upper limb disorders.

⁶Minor injury is any injury or ill-health requiring medical treatment and medical leave of more than 4 days and up to 10 days, including lacerations, burns, minor cuts, bruises, irritation, sprains, ill-health with temporary discomfort.

OUR VALUE CHAIN

PRODUCT QUALITY

Maintaining high quality standards in all our products is critical to reduce the risks and costs of replacing faulty goods. In doing so, we are able to maintain and enhance our reputation, and secure long-term revenue and profitability, thus ensuring the sustainability of our business.

In compliance with ISO 9001:2015, Quality Management System, our ISO Management team ensures awareness of the company's quality policy and objectives throughout BRC, and communicates the importance of meeting customers as well as statutory and regulatory requirements. We continuously train our workers to improve their competencies, while conducting frequent management review on our Quality Management System. This includes annual internal audits involving all the Department Heads to ensure the integrity of the system.

In addition to our robust internal Quality Management System, we ensure that the suppliers we source from also uphold high quality standards. We understand that working with our suppliers is key to advancing our sustainable goals. In FY2021, we sourced from direct mills and traders who complied with the British Standard for Reinforcing Steel BS4449:2005 or Singapore Standard for Reinforcing Steel SS560:2016. Our major suppliers included local suppliers as well as suppliers from China, Turkey, Middle East, India and South East Asia. We constantly monitor and evaluate our suppliers' performance before signing new contracts.

Customer returns were mainly related to issues in order processing, data entry and logistics. Immediate corrective actions have been taken to rectify the issues.

Product quality commitments

Excellent Quality & Services Just-in-time Delivery Competitive Pricing



Percentage of customer returns

FY20)19 ¹	FY2	020	FY2	021	FY2022
Results	Target	Results	Target	Results	Target	Target
0.06	< 0.10	0.12	< 0.20	0.04	< 0.19	< 0.18

With effect from FY2020, we have widened the scope of assessment for customer returns to include returns due to reasons such as orders requiring rework. FY2019 comparative figures have not been restated as information based on revised reporting is not available.

OUR ENVIRONMENT

MATERIAL EFFICIENCY

Material efficiency concerns the use of materials or physical processes that employ less material, produces more finished products and hence generates less waste. As material efficiency and energy efficiency are interrelated, using materials efficiently will also result in a decrease in energy and consequent CO₂ emissions, leading also to overall cost savings for the company. Hence, we are committed to closely monitoring the generation of scrap in all our production processes at all locations.

We source raw materials according to customers' requirements, with the aim of reducing wastage during manufacturing. We also instil in our workers the mindset of "doing it right the first time" to reduce scrap from customer returns. In addition, we continually optimise our manufacturing operations to reduce scrap material. Steel scrap generated from production is subsequently sold to steel scrap collectors as part of our materials management effort. To ensure that scrap metal is disposed safely, we do not sell to steel scrap collectors that have not obtained the General Waste Disposal Facility license issued by National Environmental Agency.

% of Material scrap for	FY2019		FY2020		FY2021		FY2022
	Results	Target	Results	Target	Results	Target	Target
Mesh	1.00	< 1.35	1.03	< 1.20	0.70	< 1.20	< 1.18
Cut and bend	3.20	< 3.80	3.27	< 3.60	3.30	< 3.60	< 3.55

GRI CONTENT INDEX

GRI Standard	Disclosure	Disclosure Title	Page Reference and Remarks
Organisational profile			
GRI 102: General Disclosures 2016	102-1	Name of the organization	About Us
	102-2	Activities, brands, products, and services	About Us
	102-3	Location of headquarters	About Us
	102-4	Location of operations	About Us, About the Report
	102-5	Ownership and legal form	Annual Report
	102-6	Markets served	About Us, Annual Report
	102-7	Scale of the organization	Profile of the Workforce, About Us, Annual Report
	102-8	Information on employees and other workers	Profile of the Workforce
	102-9	Supply chain	Product Quality
	102-10	Significant changes to the organization and its supply chain	N.A.
	102-11	Precautionary Principle or approach	Our Environment
	102-12	External initiatives	N.A.
	102-13	Membership of associations	Singapore Metal & Machinery Association
Strategy			
GRI 102: General Disclosures 2016	102-14	Statement from senior decision-maker	Board Statement
Ethics and Integrity	102.46		
GRI 102: General Disclosures 2016 Governance	102-16	Values, principles, standards, and norms of behaviour	Corporate Ethics
GRI 102: General Disclosures 2016	102-18	Governance structure	Corporate Governance
Stakeholder Engagement			
GRI 102: General Disclosures 2016	102-40	List of stakeholder groups	Stakeholder Engagement
	102-41	Collective bargaining agreements	Stakeholder Engagement
	102-42	Identifying and selecting stakeholders	Stakeholder Engagement
	102-43	Approach to stakeholder engagement	Stakeholder Engagement
	102-44	Key topics and concerns raised	Stakeholder Engagement
Reporting Practice			
GRI 102: General Disclosures 2016	102-45	Entities included in the consolidated financial statements	About the Report, Annual Report
	102-46	Defining report content and topic Boundaries	Materiality Assessment
	102-47	List of material topics	Materiality Assessment
	102-48	Restatements of information	N.A.
	102-49	Changes in reporting	Product Quality
	102-50	Reporting period	About the Report
	102-51	Date of most recent report	Sustainability Report 2019, published on 25 February 2020
	102-52	Reporting cycle	About the Report
	102-53	Contact point for questions regarding the report	About the Report
	102-54	Claims of reporting in accordance with the GRI Standards	About the Report
	102-55	GRI content index	GRI Content Index
	102-56	External assurance	About the Report

GRI CONTENT INDEX

GRI Standard	RI Standard Disclosure Disclosure Title		Page Reference and Remarks
Anti-corruption			
GRI 103 : Management Approach 2016	103-1	Explanation of the material topic and its Boundary	Corporate Ethics
	103-2	The management approach and its components	Corporate Ethics
	103-3	Evaluation of the management approach	Corporate Ethics
	205-3	Confirmed incidents of corruption and actions taken	Corporate Ethics
Materials			
GRI 103 : Management Approach 2016	103-1	Explanation of the material topic and its Boundary	Material Efficiency
FF. 222.	103-2	The management approach and its components	Material Efficiency
	103-3	Evaluation of the management approach	Material Efficiency
GRI 301 : Materials 2016	301-1	Materials used by weight or volume	Material Efficiency
Occupational Health and Safety			
GRI 103 : Management Approach 2016	103-1	Explanation of the material topic and its Boundary	Health and Safety
	103-2	The management approach and its components	Health and Safety
	103-3	Evaluation of the management approach	Health and Safety
GRI 403 : Occupational Health and Safety 2018	403-1	Occupational health and safety management system	Health and Safety
	403-5	Worker training on occupational health and safety	Health and Safety
	403-6	Promotion of worker health	Health and Safety
	403-9	Work-related injuries	Health and Safety
Marketing and Labelling			
GRI 103 : Management Approach 2016	103-1	Explanation of the material topic and its Boundary	Product Quality
	103-2	The management approach and its components	Product Quality
	103-3	Evaluation of the management approach	Product Quality
	417-2	Incidents of non-compliance concerning product and service information and labelling	Product Quality



BRC ASIA LIMITED BUILDING BETTER

www.brc.com.sg